## Carnegie Mellon University College of Engineering

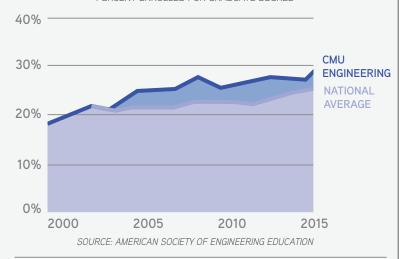
### **DIVERSITY BY THE NUMBERS**

OF THE COLLEGE'S
OGRAD STUDENTS ARE
WOMEN
2015 DATA

HIGHER THAN THE NATIONAL AVERAGE (25%)

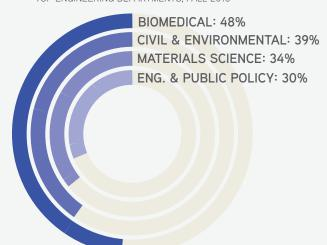
#### **WOMEN IN ENGINEERING**

PERCENT ENROLLED FOR GRADUATE DEGREE



#### PERCENT FEMALE ENROLLMENT

TOP ENGINEERING DEPARTMENTS, FALL 2015



# % OF THE COLLEGE'S GRAD STUDENTS ARE MINORITIES 2015 DATA

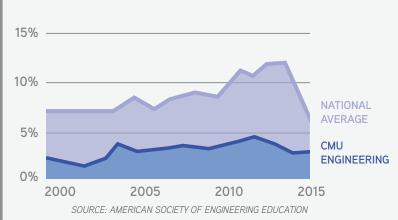
LOWER THAN THE NATIONAL AVERAGE (6%)



#### **MINORITIES IN ENGINEERING**

PERCENT ENROLLED FOR GRADUATE DEGREE

20% — MINORITIES INCLUDE AFRICAN AMERICANS, — NATIVE AMERICANS, AND HISPANICS



#### PERCENT MINORITY ENROLLMENT

TOP ENGINEERING DEPARTMENTS, FALL 2015

